
not/ standing /alexander vantournhout

# every\_body

## **TECHNICAL RIDER**

version 1.0 25th of November 2024



© Bart Grietens

## **Technical Coordination**

**Bram Vandeghinste** +32 485 75 09 53 bram@notstanding.com

## **Tourmanagement**

Kiki Verschueren +32 483 68 65 13 kiki@notstanding.com

Janne Coonen +32 471 62 28 61 janne@notstanding.com

## **Tour Planning**

Flore Roggeman +32 9 234 12 12 flore@fransbrood.com



This technical rider is <u>fully</u> part of the contract.

Adjustments (due to specific features of the venue) can only be made in negotiation with the company.

#### **General info**

Team on tour

Touring members (5 to 7 people in total)

A detailed list will be sent to you well in advance by

our tour manager

Performers - 2 persons

Emmi Väisänen & Alexander Vantournhout

or

Charlotte Cétaire & Chia-Hung Chung

Technical crew - 2 persons

Tourmanager - 1 person

Choreographer / rehearsal director - 1 person

Staff - 1 person

Company manager, communication manager or distribution

manager

Duration of the performance
 55 minutes - no intermission

Stage proscenium stage and frontal audience

#### **IMPORTANT**

Due to the specific nature of the scenography, this performance can only perfom in venues equipped with **moveable flybars or trusses** 

Stage Dimensions min. 10m wide x 10m deep

min. height of the flybars: 6.5m

Recommended age adult/12+

The company requests that all current technical documentation for the proposed venue is sent by email to the technical coordinator (<a href="mailto:bram@notstanding.com">bram@notstanding.com</a>) as soon as possible:

- a. architectural drawings (pdf and dwg if available) including section and plan views
- b. stage plan
- c. pictures of the venue
- d. standard lighting plot
- e. inventory of lighting equipment
- f. inventory of sound equipment
- g. local regulations (sound levels, fire codes, curfews etc)
- h. seating layout

## **Typical Schedule**



This schedule is based on a performance starting at 20h00 (8 PM), which is not always the case.

This is for reference only, exact schedule per venue will be sent by our techical coordinator, in accordance with the technical team of the venue.

Day	Time	Activity	Venue Crew		Company Crew	
			Lights	Audio	Stage	
<b>D-2</b> Travel Tech		Technical crew travels				2
		Performers + tourmanagement travels				
D-1	9h	Load-out + Get-In	1		2	2
Travel Cast	09h30-13h	Setup set + rigging lights	1		2	2
+	13h-14h	Lunch				
Setup	14h-17h	Focus Lights	2		1	2
	17h-18h	Setup sound + soundcheck	1	1	1	2
	10h-13h	Continue technical setup	1	1	1	2
	13h-14h	Lunch				
D	14h-16h	Finish technical setup	1	1	1	2
Setup	16h-17h	Rehearsals on stage	1	1	1	2
+	17h-18h	Stage Cleaning			2	
Show	17h-18h	Diner for performers and crew				
	18h-20h	Prepare for performance on stage			1	2
	20h-20h55	SHOW 1			1	2
	21h-23h	Strike + load-in (in case of no extra show)	1	1	2	2
	15h30	Get-in technical crew			1	2
D.1	16h-17h	Performers warmup on stage			1	2
	17h-18h	Stage cleaning			1	
D+1 Extra	17h-18h	Dinner for performers and crew				
Show-	18h-20h	Prepare for performance on stage				2
days	20h-20h55	SHOW +1			1	2
	21h-23h	Strike + load-in (in case of no extra show)	1	1	2	2

#### Depending on the location and planning:

Day after last show	Company departs		2
last show		1	

#### Important notes:

- According to the needs of the company this tour schedule may change, f.e. a general rehearsal on D-1.
- Rehearsals are private, unless otherwise agreed with the company. Please always inform the communication manager (<u>kiki@notstanding.com</u>) about press requests or requests from local photographers/videographers.
- > No admission can be guaranteed without confirmation by our communication manager.
- > All technicians should be familiar with their technical equipment and their venue.

## 1. Stage

- Frontal stage is needed. No audience on the sides.
- The use of your black backdrop, borders and legs will be discussed in advance for your venue, please provide us pictures of the empty stage.
- The stage will be completely covered and taped in black dance carpet BEFORE arrival of the company.
- A hard, flat, solid floor in good condition. No soft surface underneath.
- The performance requires absolute silence in the auditorium.
- Performing on an inclined stage is possible, if the inclination does not surpass 3%.
   To be discussed well in advance with our technical coordinator.

#### **Theatre provides:**

- > 80kg counterweight on stage left (cour)
- > 1x A-frame ladder (working height 3m)

## **Company provides:**

- 2x Showtex Showpipe rail (9,4m wide) with motors controlled by DMX, all necessary cabling from controller to motors
- > 2x 3m aluminium drop bar (6m wide in total) + all rigging to attach to a flybar
- 2x motor (5-pin DMX 512 + 220V) to spin 2 bars
- > 110x Showtex Slitdrape strings of different length to be attached on flybars
- > 1x Porta Gantry portable lifting system (total weight 150 kg)
- > 1x treadmill (5-pin DMX 512 + 220V)
- > 1x wooden table
- > 1x three-seater bench

#### **IMPORTANT**

our Slitdrapes are tranported in a large wooden box on 6 wheels.

dimensions of the box:

height: 180 cm width: 86 cm length: 260 cm

this box needs to be <u>ON STAGE</u> during setup and breakdown. If not possible, please let us know well in advance, to find a suitable alternative

 Our Showtex slitdrapes are Class 1 flame retardant. More information can be found here: <a href="https://www.showtex.com/sites/default/files/attachments/6530-slitdrape-tds-showtex.pdf">https://www.showtex.com/sites/default/files/attachments/6530-slitdrape-tds-showtex.pdf</a>



## 2. Lights

It is of utmost importance that any disturbing or disctracting light e.g. led lights from machinery, emergency lighting, reflective areas like metal borders or shiny elemements are removed or covered. For security reasons, think well in advance of a suitable replacement or make a correct risk-analysis.

## **Theatre provides:**

- > All the fixtures, barndoors and gels indicated on the lightplot (see attached lightplot)
- > A minimum of 30 dimmers 2,5kW
- > All necessary safety cables to secure a clean and safe hookup
- > House lights on dimmer, to be controlled from control booth
- > 1x Tripod to rig 2x PAR 64 (minimum height: 3m)

#### fixtures:

-	5x	Profile 2kW WIDE 30°-54°
-	4x	Profile 1kW wide 38°-57°
-	3x	PAR 64 CP 62
-	3x	PAR 64 CP61
-	2x	PAR 64 CP60
-	5x	ACP (cycloid) 1kW

#### gels:

please provide fresh and unburnt gels!

-	3x	LEE 202	Profile 2kW
-	2x	LEE 174	Profile 2kW
-	5x	ROSCO 119	Profile 2kW
-	2x	LEE 138	Profile 1kW
-	2x	ROSCO 114	Profile 1kW
-	3x	LEE 174	PAR 64
-	1x	LEE 711	PAR 64
-	5x	LEE 224	ACP (cycloid) 1kW

## **Company provides:**

- > 2x Ayrton Levante S LED Profile
- > 1x Ayrton Levante TC LED Profile
- 6x fluorescent lights in aluminium housing attached to Porta Gantry (5-pin DMX 512 + 220V)
- 6x fluorescent lights in aluminium housing on the ground, covered by own black dance carpet (5-pin DMX 512 + 220V)
- > 2X HQI 400W with clamps and safety cable
- > 4x PAR 20 pinspot on floor
- > Macbook Pro with D::Light software as lighting console
- > Korg NanoKontrol MIDI controller
- > Enttec DMX USB Pro (2 universes DMX 512)



Our typical setup consists of 2 universes of DMX 512:

- universe 1 : house dimmers
- universe 2: show channels for company (moving heads, motors, fluorescents,...)

Although we prefer to use 2 universes on pshysical 5-pin DMX connectors to control the lights, we can also use sAcn or Artnet, if necessary.

## 3. Sound

#### Theatre provides:

- > A professional quality sound system with sufficient power to suit the venue, to be configured as L/R + SUB (mono).
- > The system should be fully operational upon the arrival of our technical crew.
- > Our crew should have all-time acces to all amps and processors necessary for the show.
- > 2 x min. 12" mono wedges to be positioned on the floor, both 5 meters off centre upstage left and right.
- > 2 x min. 12" mono wedges as surround on tripod in the venue, to be positioned left and right corner behind the last row of the audience.
- > A quality digital mixing console (Allen & Heath, Yamaha, Midas, Digico,...) with a minimum of 12 inputs and 8 outputs.
- > A stereo mini-jack connection at mixing desk.

#### **Company provides:**

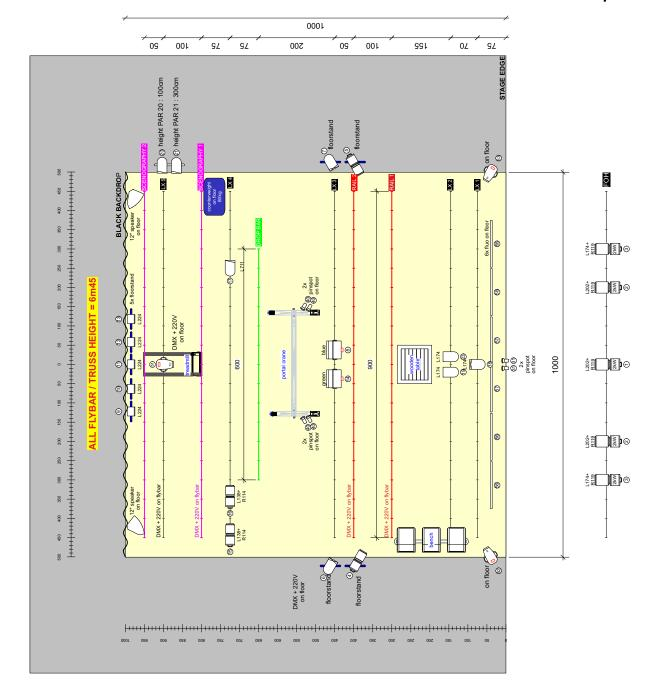
- > MacBook Pro with Qlab 4 software
- > ESI U186 XT soundcard
- > jack-xlr cables from soundcard to mixing desk

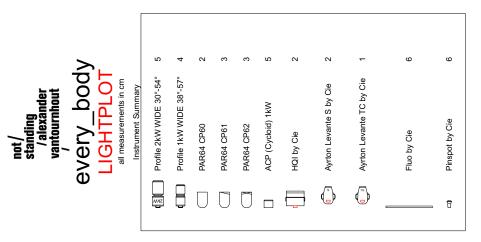
#### mixing desk routing

input	routing
channel 1	FOH Left
channel 2	FOH Right
channel 3	Upstage Left
channel 4	<b>Upstage Right</b>
channel 5	Surround Left
channel 6	Surround Right

all inputs are sent POST-FADE to AUX-busses

## 4. Lightplot





lightdesign by Bert Van Dijck

drawn by Bram Vandeghinste version November 25th 2024

## 5. Transport

- Our set is transported by a VW Crafter (L3H3) transporter van with Belgian license plate 2-BNB-182. Dimensions of the transporter van are 5986mm (L) x 2427mm (W) x 2590mm (H).
- Our crew travels either with a Renault Trafic passenger van with Belgian license plate 2-DDT-229, or by train or plane, according to the touring schedule.
  - Dimensions of the passenger van are 5480mm (L) x 1956mm (W) x 1974mm (H).
  - Our tour manager will contact you well in advance with the details.
- 2 parking spaces for above vehicles should be provided, free of charge, as close to the venue as possible.

#### 6. Music

All music, composed for the performance, is by Belgian artist Geoffrey Burton.

#### tracklist:

•	Treadmill	11m52s
	Table	8m45s
	Bench	2m59s
	Hanging	9m14s
	Snakearms	14m34s

## 7. Others

#### 7.1 Dressing rooms

- A minimum of 2 clean and spacious rooms for 2 artists with clearly lit mirrors.
- Minimum temperature for the dressing rooms is 21°C.
   Please provide an extra (electric) heater if needed.
- Showers with cold and warm water and 4 big and fresh towels.
- Easy acces to toilets (not shared with the audience).
- A clothing rack and 8 coat hangers.
- Fresh drinking water, fruits and nuts are much appreciated.
   Our crew and cast bring their own reusable water flasks, so no need to provide plastic bottles.
- Please provide some ice packs nearby, in case of emergency. Preferable fresh ice.
- Please provide a contact of a doctor/physiotherapist that we could reach out for, during the time of our visit at your theatre/festival, in case of emergency.

#### 7.2 Catering

Lunch and dinner for 5-7 people or perdiems according to the official rate.
 Please note that special diets, intolerances and allergies will be communicated to your team by our tour manager (kiki@notstanding.com or janne@notstanding.com).

#### 7.3 Preparation before the show

- After dinner, the artists will start warming up on stage. During this time untill 10 minutes before the show, we ask for complete silence on stage and in the auditorium.
- Ideal temperature on stage is 21°C.

#### 7.4 Costumes

- We kindly ask for acces to a washing machine and a drying rack.
- We take care of the costumes ourselves and therefore we don't need a dresser before, or after the show. Nevertheless, it would be very helpful if you could provide us with the contact information of someone who knows how to sew or repair a button (in case of emergency).

If any of these requirements cannot be made, please let us know well in advance.

We will get to you in order to sort it out together.

contact: bram@notstanding.com